

SYRACUSE LANDMARK PRESERVATION BOARD

Certificate of Appropriateness Application

Case Number: CA-20-03

Submit by mail or by hand to:

Syracuse Landmark Preservation Board City Hall Commons, Room 512 201 E. Washington Street Syracuse, NY 13202

Electronic submissions to: SLPB@syrgov.net

APPLICATION

Address: <u>311 Farmer St.</u> <u>Gyracuse</u> , NY 13203 Phone: <u>315-883-0463 or</u> email: <u>JDW 0826 @aol.co</u> <u>cell 315-427-4029</u>	oplicant's Nar	ne: Jeffrey Do	and leigh B. Wilson
Phone: 315-883-0463 or email: JDW 0826 Caol. co	idress:		
cell 315-477-4029		Syracuse, Ny	1 13203
cell 315-477-4029	one: 315-	883-0463 or	email: JDW 0826 Caol. com
WORK IS DEODOSED for property of (addresse): 5// La cut C St	ork is propos	15-427-4039): 311 Farmer St.

This property is:

individual Protected Site

- K located within a Preservation District
- III. This application is for the following (check as many as appropriate; complete only the parts indicated with each work item):
 - Partial or complete demolition (Complete Part 1)
 - □ Alteration to texture or material composition of building exterior (Complete Part 2)
 - Alteration to texture or material composition of building interior (only if interior is designated a Protected Site; Complete Part 2) Window Replacement
 - □ Change in color (Complete Part 3)
 - □ Cleaning (Complete Part 3)
 - □ Addition to existing building (Complete Part 4)
 - □ New building construction (Complete Part 4)
 - Alteration to site including excavation, change in land contours, installation of pavement for parking lots, driveways, or sidewalks (Complete Part 5)
 - Deposit of refuse or waste material (Complete Part 5)
 - □ Change in signage or advertising (Complete Part 6)

Applicant's Signature: Lin B. Willow	Date:/1/20	
Owner's Signature: Dyn Dlvu	Date:	2/1/20

*Submission of this application or approval of a Certificate of Appropriateness does not relieve the applicant of his/her responsibilities in obtaining other permits and/or approvals as prescribed by law. The Syracuse Landmark Preservation Board uses the United States Secretary of the Interior's Standard as guidelines for review of proposals. A copy of these standards is available at the SLPB office or online at https://www.nps.gov/tps/standards/rehabilitation/rehab/stand.htm.

512 City Hall Commons, 201 E. Washington St., Syracuse, New York 13202/(315) 448-8108/SLPB@syrgov.net

Alteration: Part 2

- 2-1 Please describe the nature of the work for which the Certificate of Appropriateness is being sought: <u>Replacement of current windows that are not original to house</u>. <u>Appearance of replacement windows will remain consistant with current ones</u>. <u>Date of previous window installation unknown. That installation included cutting</u> of sashes to allow placement of metal janliners, wood windows, exterior storn windows <u>Current windows are not fully operational and allow significant air loakage</u>, <u>Replacement windows composed of wood interior fally in un clad</u> <u>exterior (specs: Marvin Ultimate Denble thing - enclosed</u>)
- 2-2 Is the history of existing materials and building components known?
 - □ Yes
- 2-3 Does the alteration attempt to return the building to a known former appearance?
 - X Yes
 - 🗆 No
 - □ Unknown
- **2-4** Does the proposal call for the covering or removal of existing materials or finishes? (i.e. installation of new siding).
 - X No Replacement windows
 - □ Yes (please explain what will be covered or removed).

- 2-5 Materials to be removed or covered are: 1/
 - □ Part of the original building
 - □ Part of a subsequent addition (please give date if known_
 - Not Known
- **2-6** Can materials that are to be covered or removed be exposed or reattached in the future without damage?
 - I Yes NA
 - □ No
- 2-7 Please submit the following: photos of the existing building and site of proposed work; site plan and elevation drawings of proposed alteration; materials list; and manufacturer's cut sheets or other descriptive materials that illustrate the proposed alteration.

512 City Hall Commons, 201 E. Washington St., Syracuse, New York 13202/(315) 448-8108/SLPB@syrgov.net

	SYRACUSE Certificate of Appropriateness Application LANDMARK Case Number:CA-20-03 PRESERVATION BOARD
	WINDOW SURVEY FORM Required for all window replacement projects
I	Applicant's Name: Leigh B. and Jeffrey D. Wilson Address: 311 Farmer St. Phone: 315-883-0463 Email: UDWO826 Caol. com
II.	Work is proposed for property at: <u>211 Farmer St.</u> Syracuse NY 13203
Are th	Existing Window Description property was built
Total Existi J	s) of existing windows: Number of each style Double-hung (bottom and top sash can open) 33 Single-hung (only one sash opens) 4 Casement (sashes swing outward, hinges at sides) 4 Hopper (swings inward, hinge at the bottom) 4 Awning (swings outward, hinge at the top) $-$ Pivot (rotates open on a center pivot) $-$ Fixed (fixed glass into frame that does not open) $-$ Other: $ -$ number of windows in property $+$ $ -$
IV. Please <u>Wine</u> Jine	your property have storm windows? No A Yes. If yes, type (interior or exterior) and material: <u>Aluminum</u> Project Description e describe the issues that you hope to address with the replacement of the windows: dows previously modified by previous owner are in poor condition: metal jan dows previously modified by previous owner are in poor condition: metal jan are aren of fully twochmail, window movement significantly restricted, air loakage if cant. Wish to replace with fully eperational wood window (exterior wood-aluminum for no change in appearance.

V. Documentation of Window Condition

Please photograph every window proposed for replacement. The photographs should illustrate the conditions you seek to address. Each photograph should be numbered and keyed to a drawing (elevation) legend or image of the side of the property where the window is located.

512 City Hall Commons, 201 E. Washington St., Syracuse, New York 13202/(315) 448-8108/SLPB@syrgov.net













Ξ



MARVIN > SIGNATURE COLLECTION > MARVIN SIGNATURE™ ULTIMATE > ULTIMATE DOUBLE HUNG G2

ULTIMATE DOUBLE HUNG G2

Previously known as Clad Ultimate Double Hung-Next Generation



A contemporary classic, the Marvin Signature[™] Ultimate Double Hung G2 window blends traditional beauty with state-of-the-art window performance. Reliable and energy efficient, the Ultimate Double Hung G2 window offers an auto-lock feature for convenient security, durable hardware for smooth operation and Marvin's unique https://www.marvin.com/products/collections/signature/ultimate/double-hung-g2 Q

wash mode for easy cleaning. Customize your design with round top styles or single hung operation with optional Lift Lock - Marvin's exclusive bottom rail locking mechanism for easier operation in hard-to-reach areas.



INTERIOR

EXTERIOR

Features of the Ultimate Double Hung G2 Window

- Available in heights up to 10.5 feet or widths up to 5.5 feet
- Marvin's exclusive auto-lock activates when sashes are closed for convenient security
- Unique wash mode allows cleaning of both sides of glass from indoors

- Narrow checkrail maximizes view, while maintaining historical accuracy
- Retractable screen option is nearly invisible when the screen is not in use
- Available with the same features in a single hung style, with optional Lift Lock
- Additional configurations include round top, stationary transom or picture window
- Hidden Lock Status Sensor option connects with your smart home to indicate when windows are closed and locked
- Available with IZ3 coastal/hurricane certification
- Available with Commercial Windows Performance certification
- CE certified



Marvin Signature Ultimate

Our broadest range of product types, sizes, configurations and design options.

() LEARN ABOUT SIGNATURE ULTIMATE



Materials

Low-maintenance extruded aluminum exteriors with your choice of rich wood interior, or wood throughout.

> LEARN ABOUT MATERIALS



Energy Efficiency


Options that help achieve long-term performance and cost savings, in any climate.




DESIGN OPTIONS

Exterior Finish

Clad Color Options



A high-quality window deserves a dependable finish. Our low maintenance clad-wood products feature an extruded aluminum exterior finished in commercial-grade paint for superior resistance to fading and chalking. Our palette of nineteen color options spans from muted, earthy tones to bold, rich colors and three pearlescent finishes. Custom color matching is also available to meet any design vision.



*Custom Colors: Any color. Any window or door. You name it. No matter what your inspiration for a custom window or door color, Marvin will match it. You get any color your heart desires, with your own personal custom color name and a 20-year warranty. See your Marvin <u>dealer</u> for details and ask about special pricing.

Interior Finish

Meet your design vision with natural, stained or painted wood. With Marvin factory-applied interior finishes, you can order beautifully finished windows and doors that are ready to install the day they arrive to save valuable time on the job site.



Wood Options

Choose from a selection of high-quality standard wood options, including Pine, Cherry, Douglas Fir, Mahogany, White Oak and Vertical Grain Douglas Fir. If your project requires a one-of-a-kind https://www.marvin.com/products/collections/signature/ultimate/double-hung-g2

Double Hung Windows: Wood and Clad | Ultimate Double Hung G2 | Marvin

look, we offer unique species like Black Walnut.




*Wood is a product of nature and will vary in color, texture and grain. Wood options shown are to demonstrate the approximate look of each species only, and stain samples are shown on Pine. Photos are not intended to reflect a product's interior or exterior profile.


Stained Wood

When compared to painting or staining on the job site, factory-stained finishes offer consistent quality and performance resulting from our expertise with wood as a material and years of perfecting our staining process.

Every piece of wood receives even coats of conditioning and stain, two coats of clear finish, and is sanded and baked twice in an oven before your window or door is built to create a consistent, durable and high-quality finish that brings out the natural beauty, texture, and grain of the wood. Our stained wood products meet industry standards and arrive ready to install.



Double Hung Windows: Wood and Clad | Ultimate Double Hung G2 | Marvin



*Stain and clear coat is available on all offered interior wood species.

Painted Wood



Painting on the job site or scheduling off-site finishing is an extra step that takes time and coordination. Choose our primed white or white painted interior finish option on any Marvin pine windows and doors with a wood exterior, or an additional designer black paint option for products with an aluminum clad exterior. Your windows and doors will arrive factory-painted and ready to install.

You can count on consistency with our process, as every piece of wood receives a coat of prime and is sanded before being painted. The paint is baked twice in an oven before your window or door is built to create a consistent, durable and high-quality painted finish that performs to the industry standard.



*Finish samples are approximate and colors on screen can vary. Visit your local <u>dealer</u> to see actual color samples.

**Black only available on clad.

Sticking Options



The interior edge detail where glazing meets wood is called sticking, sometimes referenced as bead. Ogee and Ovolo sticking offer a more traditional profile, and square sticking can be specified for a clean, crisp, more contemporary look.




4

*Not all sticking styles are available on every product. Ask your window and door dealer for

Hardware

Marvin hardware is far more than functional - it's engineered to be both durable and elegant. From traditional to contemporary, our hardware comes in a variety of architectural

styles and finishes to meet your aesthetic needs and design goals. It's designed for effortless operation even at large sizes and is built to last, with optional PVD finishes for door hardware to resist fading and discoloration in even the harshest environments.






∢

*Hardware styles shown are available in all finish options below.

Finishes

•





*Hardware finish samples are approximate. Please visit your local Marvin <u>dealer</u> to see hardware finish samples. Crank Handle is available in select finishes.

Glass	+
Screens	+
Divided Lites	-

The look of multiple, individual panes of glass in a window sash is popular in a wide range of architectural styles – from historic replications to modern farmhouses. Simulated divided lites, available in a number of different styles, mimic the look of individual panes of glass in a window sash without sacrificing the energy efficiency of a single pane of glass. For true historical accuracy, authentic divided lites utilize individual glass panes, and are available as a custom order on select all-wood windows.



Grilles-between-the-Glass (GBGs)

Grilles are permanently installed between the glass panes for a low-maintenance, smooth exterior and easy cleaning. Choose from 13 exterior colors and 4 interior colors.

Simulated Divided Lite (SDL)



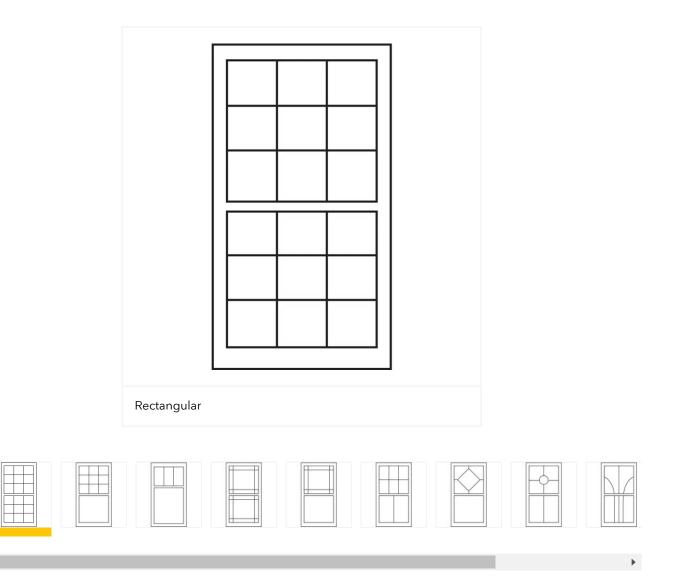
An energy-efficient way to create the look of authentic divided lites, SDL bars are permanently adhered to both sides of the glass and are available with or without a spacer bar installed between the glass to create even more depth that resembles an ADL.

Simulated Divided Lite with Spacer Bar (SDLS)



Paired with SDL bars on the exterior of the glass, a spacer bar is installed between the glass, creating an even closer match to the Authentic Divided Lite look.

Marvin's custom capabilities allow us to create almost any divided lite pattern you can dream up, with combinations of widths, unique profiles, rectangular or radius cuts and more. Choose from an existing lite cut, specify custom divided lites according to a new design or ask our design professionals to assist in creating a pattern for your needs.



*These are some of our most frequently-requested divided-lite patterns.

Casings	+
Shades	+
Home Automation	+
Coastal Performance	+
Window Opening Control Devices	+

VIEW MORE PRODUCTS FROM THIS COLLECTION



Find technical documents for this product, including installation instructions, sizes and elevations, 3D drawings, architectural detail manuals and more.

VIEW TOOLS AND DOCUMENTS

Marvin experts are experienced in working with architects, builders and homeowners to ensure your vision becomes a reality.

FIND A DEALER

PRODUCTS

Our Collections All Windows All Doors All Design Options

SOLUTIONS

Coastal Contemporary Historic Design

Replacement

INSPIRATION

Photo Gallery
Project Gallery
Blog

WHY MARVIN

Our Story In The News Energy Efficiency

SUPPORT

Care and Maintenance Contact Us Glossary of Terms Owner's Manuals

2/3/2020

Parts Manuals Warranty Information

PROFESSIONALS

Drawing and 3D Models AIA Courses Energy Data Tours and Training Tools and Documents

COMPANY

Our Story In the News Careers International

TOOLS AND DOCUMENTS

FIND A DEALER

REQUEST A BROCHURE

EMAIL SIGN UP



Privacy Statement

Terms of Use

California Users

© 2019 Marvin