

Certificate of Appropriateness Application

Case Number: CA-19-14

Submit by mail or by hand to:

Syracuse Landmark Preservation Board City Hall Commons, Room 512 201 E. Washington Street Syracuse, NY 13202

Electronic submissions to: SLPB@syrgov.net

APPLICATION

Phone	e:	email:
Work	is proposed for property at (address): _	
	his property is:	
	individual Protected Site	
	located within a Preservation District	
	application is for the following (check a ated with each work item):	s many as appropriate; complete only the parts
	Partial or complete demolition (Comp	plete Part 1)
	-	position of building exterior (Complete Part 2)
		position of building interior (<u>only</u> if interior is
	designated a Protected Site; Complete	e Part 2)
	Change in color (Complete Part 3)	
	Cleaning (Complete Part 3)	
	8	
	_	n, change in land contours, installation of pavement
	for parking lots, driveways, or sidewa Deposit of refuse or waste material (C	· · · · · · · · · · · · · · · · · · ·
		± '
	Change in signage of advertising (Co.	implete I art 0)
cant's S	Signature:	Date:
er's Signature:		Date:


*Submission of this application or approval of a Certificate of Appropriateness does not relieve the applicant of his/her responsibilities in obtaining other permits and/or approvals as prescribed by law. The Syracuse Landmark Preservation Board uses the United States Secretary of the Interior's Standards as guidelines for review of proposals. A copy of these standards is available at the SLPB office or online at https://www.nps.gov/tps/standards/rehabilitation/rehab/stand.htm.

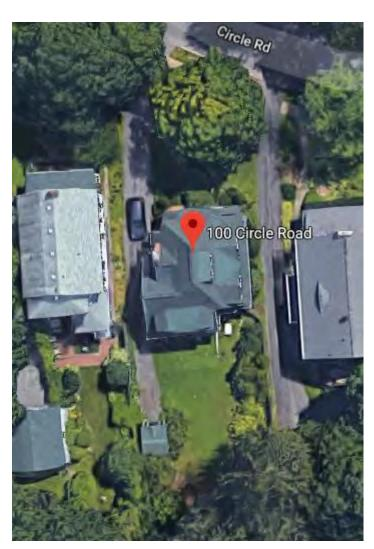
5-1	This application is for: □ Deposit of refuse □ Alteration to site
5-2	Describe the nature of the work for which the Certificate of Appropriateness is being sought:
5-3	Does the proposed alteration call for removal of site components such as plantings, trees, fencing, walkways, outbuildings, gates, and/or other elements? □ No □ Yes (Please explain)
5-4	How will the proposed alteration to the site change the character of the property? (e.g., parking in public view in front of structure). Please explain:
5-5	Include photos, or drawings of the existing and the existing site and the locations of proposed site changes.
Signa	age: Part 6
6-1	The proposed signage is: □ Wall sign □ Projecting □ Sign on awning □ Window signage □ Other (Please explain)
	- Other (Freuse explain)
6-2	
6-2	Describe and illustrate the design of the proposed signage:
6-2	

Alteration of Site: Part 5

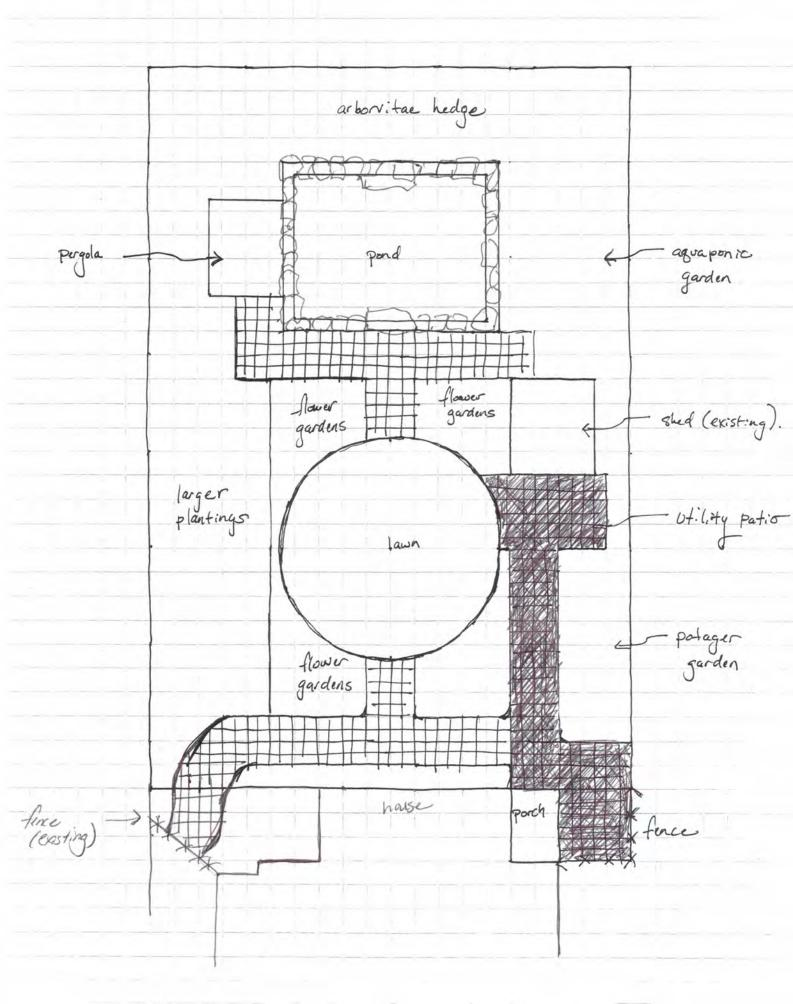



100 Circle property at different orientations .















Paving-Surfaces

FLAGSTONE OR STEPPING STONE PATHWAYS IN BLUE STONE WITH GROUND COVER IN BETWEEN STONE JOINTS.



COTTAGE GARDEN - landscape design





FOUNTAIN TO ATTRACT BIRDS AND PROVIDE A FOCAL POINT, LIT UP FOR EVENINGS.





REMOVE SOME OF THE ASPHALT AND ADD BRICK PATIO AT THE ENTRANCE INTO THE GARDEN, USE THE SAME BRICK COLOR AS FOUND ON HOUSE & COMBINE WITH BLUE STONE.






A J MILLER LANDSCAPE ARCHITECTURE PLLC www.ajmillerla.com Designer: Mariane Wheatley-Miller

Structures, Elements, Art

COTTAGE GARDEN - landscape design





PERGOLA STRUCTURE EITHER RUSTIC OR FORMAL. PEGOLA & CLIMBERS LIT UP FOR EVENING







VERTICAL ELEMENT FOR MORE CLIMBERS & WORKING WITH THE PERGOLA, WITH OR WITHOUT ROPE. UP LIT WITH LED LIGHTS



EXISTING SHED - POSSIBLE GREEN ROOF, OR GREEN WALL TO MAKE IT A FEATURE. ADD INSECT HOTELS AND POTS OF HERBS







A J MILLER LANDSCAPE ARCHITECTURE PLLC www.ajmillerla.com Designer: Mariane Wheatley-Miller

Lawn and Woodland border

COTTAGE GARDEN - landscape design



BRICK TO MATCH HOUSE USED TO SURROUND ELLIPSE AND KEEP WEEDS OUT OF LAWN.

WOODLAND BORDER ADD A CARPET OF GROUND COVER WITH TREES AND SHRUBS WITH WOODLAND BULBS.



TO LESSEN MAINTENANCE ADD MOWING STRIP TO LAWN USING BRICK AND BLUE STONE, PLANT LOW GROWING PLANTS IN BETWEEN JOINTS.







LOTS OR VARIETY OF LOW GROWING PLANTS IN BETWEEN JOINTS AND STEPPING STONE PAVERS.



SHADE AREAS AND IN WOODLAND PLANTS USED FOR TEXTURE AND FORM.



A J MILLER LANDSCAPE ARCHITECTURE PLLC www.ajmillerla.com Designer: Mariane Wheatley-Miller

Garden Plantings





HERB AND PERENNIAL GARDEN NEAR SHED.



COTTAGE GARDEN - landscape design



COLORFUL PERENNIAL PLANTINGS TO ATTRACT
BIRDS AND BUTTERFLIES & INSECTS

ASSORTED CLIMBERS ON POSTS AND PERGOLA.



ASSORTED PERENNIALS IN PLANT BEDS CLOSEST TO THE HOUSE AND ENTRANCES.





A J MILLER LANDSCAPE ARCHITECTURE PLLC www.ajmillerla.com Designer: Mariane Wheatley-Miller

